



Contents

Why us?	04-05
Colour Palette	06-07
nxt-gen Doors	08-21
Signature Doors	22-39
Elegance Arch	24-25
Rustic Renown Collection	26-31
Solid Doors	32-33
Craftsman	34-35
Stable Doors	36-37
NEW Quarter Glazed Doors	38-39
nfinity Collection	40-43
Esprit	44-49
70mm Doors	50-51
Little Extras Care & Maintenance	52-53
Full Door Range & Colour Guide	54-57

Distinction Doors are the UK's market leader in GRP composite doors for one reason: our doors are the best you can buy.

Design your bespoke door with our door-designer platform at: door-designer.co.uk



door and glass colours shown should be used for guidance only as the limitations in photographic and printing processes may mean that colours of products vary from





Why us?

Unparalleled Security

Our GRP composite doors offer enhanced security thanks to its rigid polymer sub-frame, high density insulated core and high impact resistant GRP skin. Rest assured that our doors are tried, tested and trusted, keeping you and your family safe.

Stunning Aesthetics

The woodgrain finish was developed from oak tree grain. You'll also find the same woodgrain effect and moulding design on the slim glazing cassette, giving a seamless and authentic finish.

Low Maintenance

Everything about our GRP composite door is designed to be easy to maintain - simply wipe clean with warm soapy water.

(1) Superb Sound Insulation

With a weighted noise reduction of 31 decibels it means you can be sure your new door will keep outside noise to a minimum.

Exceptional Durability

High impact resistant glass reinforced polyester (GRP) skin that will maintain its pristine appearance.

💼 Triple Glazed Glass

Our triple glazed, laminated as standard insulated glass units encapsulate the decorative glazing between two panes of clear glass, protecting it and making it easy to keep clean.

Excellent Weatherproofing

With water resistant polymer composite rails, our doors will keep the weather at bay and will stay looking great for longer.



19% more thermally efficient than a 48mm solid timber core composite door

The most energy efficient composite door on the market

The rising cost of energy bills and the impact on the environment means we all want to keep our consumption to a minimum. One of the best ways to achieve this is to choose thermally efficient products which will keep warmth in and cold out, saving money and emission levels.

Look out for the 'A' to 'C' indicative energy ratings displayed on most pages. With 'A' delivering the highest performance levels.

Doors were tested at the University of Salford's Energy House. This represents a typical Salford 1919 terraced house and its construction represents 21% of the UK's current housing stock. The house has been reconstructed in a fully environmentally controllable chamber, in which climatic conditions can be maintained, varied, repeated and patterns monitored. For the test, the inside temperature of the Energy House was 25°C with an exterior temperature of 5°C.

RAL 7044	BS 16 C 33	RAL 9001
Silk Grey	Duck Egg	Cream
RAL 7035	RAL 5024	BS 08 B 17
Light Grey	Pastel Blue	Honey Beige
NEW! RAL 7038	RAL 5023	BS 04 B 21
Agate Grey	Distant Blue	Sable
RAL 7042	RAL 5002	RAL 3003
Traffic Grey A	Ultramarine Blue	Ruby Red
RAL 7005	RAL 5009	RAL 3020
Mouse Grey	Azure Blue	Traffic Red
NEW! RAL 7012	RAL 5011	RAL 3005
Basalt Grey	Steel Blue	Wine Red
RAL 7021	RAL 6002	RAL 4007
Black Grey	Leaf Green	Purple Violet
Distinction	RAL 1021	RAL 4008
Black Brown	Colza Yellow	Signal Violet



To complement your home, our low-maintenance colour finish is designed to stay looking good year after year, both on the inside and outside.

Standard



Black



Gold Oak



White



Rosewood



Blue



Green



Distinction Anthracite Grey



Red



Distinction Chartwell

Signature; Black, White, Blue, Green, Red, Gold Oak, Rosewood, Distinction Anthracite Grey, Distinction Chartwell nxt-gen; Black, White, Blue, Green, Red, Distinction Anthracite Grey, Distinction Chartwell Rustic Renown**; Black, White, Gold Oak, Rosewood, Distinction Anthracite Grey, Distinction Chartwell Stains not available on Craftsman, Infinity Collection and nxt-gen

*Any RAL colour has an extended lead time and extra charges may apply. **White on internal side.

...OR CHOOSE any colour*

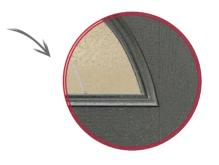


Introducing nxt-gen...

Whilst we feel the choice and quality of our doors are unparalleled; we are constantly striving to raise the bar, to improve our products and to give our customers more.

This can be seen very clearly in this addition to our range. It's called nxt-gen and for a very good reason. The range features our latest innovation where the flush-fitted innerframe sits level with the moulding to give sleek lines and a finish which is unsurpassed.

Symmetry and balance are also very much key elements as we want you to look at your door and feel it is perfect in every way.

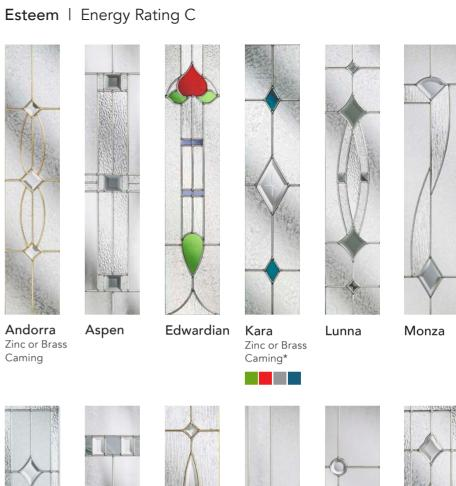




What makes our nxt-gen door exceptional?

- Incomparable security features
- Remarkable durability
- Low maintenance
- Excellent weatherproofing
- Superb sound insulation
- Stunning aesthetics
- Excellent thermal efficiency








Palma



Caming




ALTERNATE SIGNATURE **DESIGNS**

Savana

^{*} Kara Colour available in Zinc only.




Elegance | Energy Rating C



Andorra Zinc or Brass Caming



Aspen



Edwardian



Kara Zinc or Brass Caming*



Lunna



Monza



Palma



Savana



Scotia Zinc or Brass Caming





Trieste



Valentia



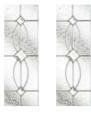
Team the RE05 with a Mini Blind to create the perfect back door.

^{*} Kara Colour available in Zinc only.




Eclat | Energy Rating C



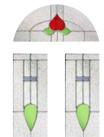


Andorra Zinc or Brass Caming





Aspen




Edwardian



Kara Zinc or Brass Caming*











Monza





Palma






Savana





Scotia Zinc or Brass Caming





Sierra





Trieste



Valentia

^{*} Kara Colour available in Zinc only.



Eclat Arch | Energy Rating A



AndorraZinc or Brass Caming



Edwardian



Lunna



Palma



ScotiaZinc or Brass Caming



Trieste



Aspen



Kara
Zinc or Brass Caming*



Monza



Savana



Sierra



Valentia






^{*} Kara Colour available in Zinc only.

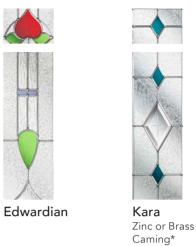
Classical Half Glazed Black | Clear Standar 18

Classical Half Glazed | Energy Rating C













Valentia

* Kara Colour available in Zinc only.

Scotia

Zinc or Brass Caming



Classical | Energy Rating A




Andorra Zinc or Brass Caming



Aspen



Edwardian



Kara Zinc or Brass Caming*



Lunna



Monza



Palma



Savana



ScotiaZinc or Brass Caming



Sierra



Trieste



Valentia

DESIGN YOUR
DREAM DOOR AT
DOOR-DESIGNER.CO.UK





^{*} Kara Colour available in Zinc only.



Signature Doors

Our Signature doors feature our projected glazing cassette.





In the range;
Elegance Arch • Rustic
Renown • Solid • Craftsman •
Stable • NEW Quarter Glazed
• Esprit • Infinity Collection

With over

million
Distinction doors sold to date, our doors are the best you can buy!




What makes our door exceptional?

- Incomparable security features
- Remarkable durability
- Low maintenance
- Excellent weatherproofing
- Superb sound insulation
- Stunning aesthetics
- Excellent thermal efficiency



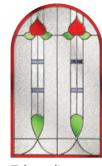
Elegance Arch | Energy Rating C



Andorra Zinc or Brass Caming



Aspen



Edwardian



Kara Zinc or Brass Caming*







Monza



Palma



Savana



ScotiaZinc or Brass Caming



Sierra



Trieste



Valentia

^{*} Kara Colour available in Zinc only.



Rustic Renown | Energy Rating A



Andorra Zinc or Brass Caming



Lunna



Scotia Zinc or Brass Caming



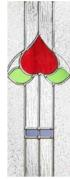
Aspen




Monza



Sierra



Edwardian





Kara Zinc or Brass Caming*





Palma





Savana



Trieste



Valentia

DESIGN YOUR DREAM DOOR AT DOOR-DESIGNER.CO.UK

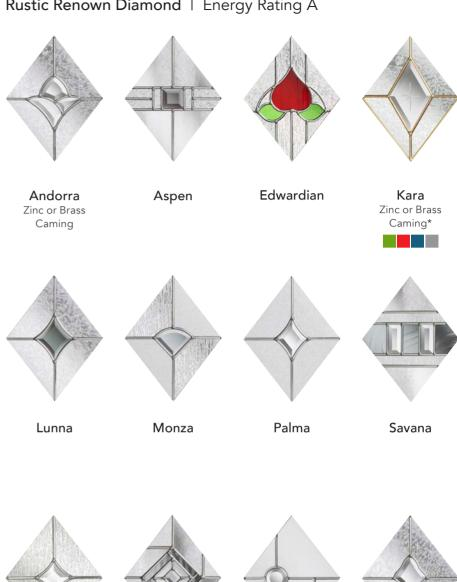


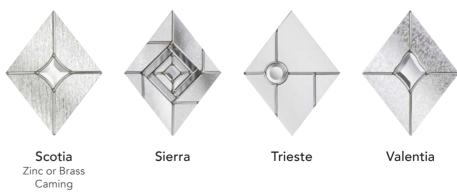


^{*} Kara Colour available in Zinc only.



Rustic Renown Diamond | Energy Rating A







^{*} Kara Colour available in Zinc only.

Distinction Chartwell | Sierra

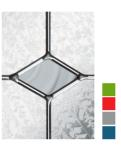
Rustic Renown Top | Energy Rating A



Andorra Zinc or Brass Caming



Aspen



Kara Zinc or Brass Caming*



Lunna



Palma



Scotia Zinc or Brass Caming



Sierra



Trieste

^{*} Kara Colour available in Zinc only.



Solid Doors | Energy Rating A







Cottage



Retail Cottage Available in white/black/ gold oak/rosewood/ Distinction chartwell & anthracite grey



4 Panel New England



Flush



9 Panel PrestigeOnly available in white

YOU CAN CHOOSE A DIFFERENT COLOUR FOR THE INTERNAL AND EXTERNAL SIDE OF YOUR DOOR*


*Charges may apply.



Craftsman | Energy Rating A



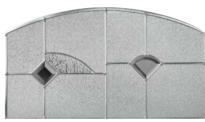
Aspen



Edwardian



Kara Brass



Monza



Palma



DREAM DOOR AT DOOR-DESIGNER.CO.UK



Stable Doors



The Diamond glazing panel adds elegance to this traditional design.

Visit page 29 for glass options.



A door style that combines style and practicality, whilst giving your front or back door a look of real class.

Visit page 27 for glass options.



Top

A small glazing panel to give privacy, which can be opened up to create a large aperture - giving the best of both worlds.

Visit page 31 for glass options.



Due to popular demand - our latest stable door style features a larger aperture. It's a perfect choice with our new Mini Blind.

See next page for glass options.

- The perfect choice for a back door
- Solid option also available
- Increases natural light and ventilation
- Choose different colour options for the inside and outside of your stable door
- Constructed to provide stability, security, and weather protection



^{*}Right hand mechanism only when viewed from the inside.



NEW! Quarter Glazed Doors

Launched in response to customer demand, our new Quarter Glazed Doors feature a larger aperture making them a popular door choice.









DD-Cots



Clear


^{*}Right hand mechanism only when viewed from the inside.



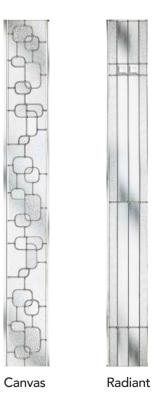
Infinity Collection

Our Infinity Collection is an addition to our already popular contemporary Esprit range. These on-trend grooved door styles will make a statement on your home.





GD02 Left/Centre/Right Available Energy Rating C



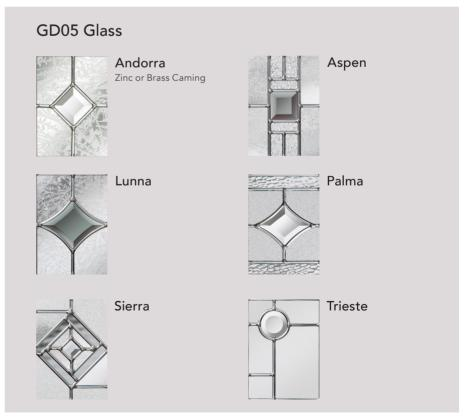




GD03 Energy Rating A



GD04 Left/Right Available Energy Rating A

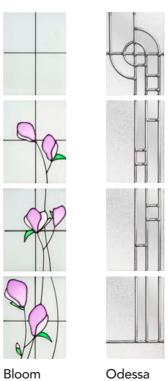







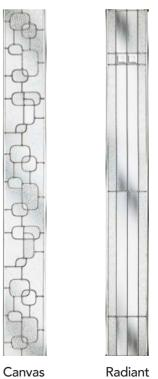


C09 Left/Centre/Right Cottage Design Available (REC09) Energy Rating A










45




































4 Panel 70mm



6 Panel 70mm



Eclat 70mm



Eclat Arch 70mm



Cottage 70mm



Flush 70mm



Classical 70mm



Classical Half Glazed 70mm



Esteem 70mm



Elegance Arch 70mm



ESC22 70mm



ESC07 70mm



Elegance 70mm Craftsman 70mm





ESC19 70mm



ESC09 70mm

70mm Double **Rebated Doors**

- Double rebated GRP composite doors
- Excellent energy efficiency
- Over 50% thicker than Signature doors
- Stand-out superior aesthetics
- 50mm triple glazed, laminated units for extra security
- Glass available: Aspen, Edwardian, Kara (Zinc or Brass Caming only) and Monza





Speak to your supplier for more information!

Care and Maintenance

Your Distinction GRP composite door has been designed to be easy to maintain.

To keep your door clean, prolong the life of the surface finish and protect your warranty, we recommend you wash it regularly using warm soapy water (washing up liquid is ideal) and a soft, lint-free cloth. If you live in a coastal area, in a heavily industrialised area or near a main road, you may need to clean your door more frequently.

It is important that you DO NOT use any of the following on your door:

- Abrasive cleaners or scouring pads
- Any type of bleach or solvent (e.g. white spirit, methylated spirit, cellulose thinners, acetone or nail varnish remover)
- Any type of adhesives or tack for providing temporary protection or fixing of seasonal or other decorations etc.
- High pressure or steam cleaners

Door Construction

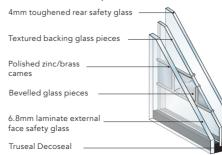
Every Distinction GRP composite door is manufactured to the highest of standards to ensure it is strong, durable and secure. We have sold over four million doors to date, evidence of the quality and exacting specification we demand.

The door has a perimeter sub-frame of a solid, water-resistant polymer material, which is reinforced with Laminated Veneered Lumber (LVL). A thermoset GRP skin is bonded to this sub-frame and the core of the door is then filled with high density, 100% CFC-free polyurethane foam. Water resistant polymer composite rails protect the core from damage or water absorption and the high impact resistant thermoset GRP skin keeps your door looking great for longer!

The door's core is what makes it so thermally efficient and so good at reducing sound. In fact, it is the most thermally efficient door on the market, increasing your home's energy efficiency and saving you money on your energy bills.

Glass

Construction example;



Features and benefits:

- Decorative triple glazing
- Protected from dust and weathering, easy to clean and stays looking good for longer
- Tested and CE marked
- 6.8mm glass laminated as standard
- 50mm units available for 70mm doors
- Glass patterns may vary
- Slight bubbles, lines and surface imperfections are all characteristics of glass. They are not to be considered as defects as they add character to decorative glass.


Technical Figures


A Distinction GRP composite door has a wealth of facts and figures that prove its quality. The door:

- Reduces outdoor noise by an average of 31dB
- Achieves Global Warming Potential (GWP) score of less than 5
- Achieves Ozone Depletion Potential (ODP) score of zero
- The door leaf and glazing system are major components when part of a door set and have a proven ability to achieve PAS24:2016, industry's enhanced security standard, a prerequisite in attaining certification to Secured by Design a police initiative to protect against unlawful intrusion

Everything about a Distinction GRP composite door has been designed to enhance your home for years to come.

Full Door Range





ESC17C

(Left &

Right Available)

ESC29C

(Left &

Available)

REC10C

(Left &

Right

REC27C

(Left &

Right

Available) Available)

Right

Right

ESC18C

(Left &

Right Available)

ESC30

REC13C

(Left &

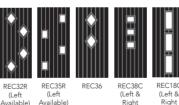
Right

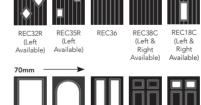
Available)

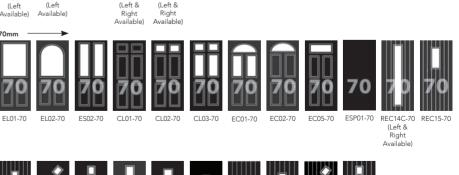
REC29C

(Left &

Right

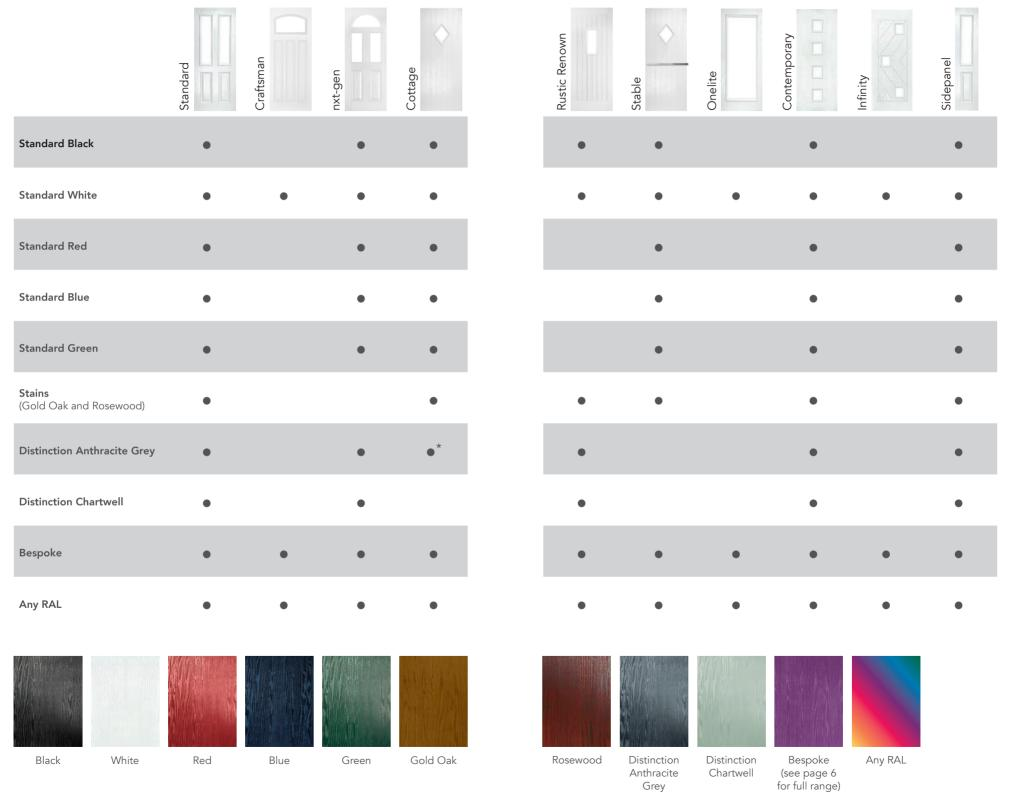








Colour Guide





nxt-gen patent approved. Door and glass colours shown in this brochure should be used for guidance only as the limitations in photographic and printing processes may mean that colours of products vary from those illustrated.

All doors are provided with white internal skins, as standard, although Gold Oak and Rosewood are also available stained on both sides. Bespoke coloured doors can be painted on one or both sides.

All information in this publication is provided for guidance only and is given in good faith. Distinction Doors reserve the right to alter specifications without prior notice. Reproduction of this brochure in whole or part is strictly forbidden without prior written consent. All images are for illustration purposes only. Published by Distinction Doors 2020 V03.

Copyright © Distinction Doors 2020

